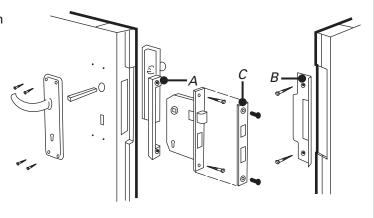


Rebate Kit, (3 Lever and 5 Lever, Euro profile Mortice Locks)

Rebate kit instructions suitable for: S717, S795 and S735 Mortice Locks

- 1 Cut door to enable the mortice lock to sit flush with the outer edge of the rebate in the door *For the 5 lever or Euro proile locks remove outer forend to expose main fixing screw holes (Marked C).
- Fit part A to enable lock to be fitted flush with outer edge of the rebate. *For the 5 lever or Euro profile locks fit enclosed plastic packers under lock and fit box sectioned cover plate over the forend of the lock.
- Position and fit rebate striker to door jam to suit mortice lock (Marked B).





P: +64 9 444 5359 F: +64 9 444 3972 sales@gdrutter.co.nz www.sylvan.co.nz

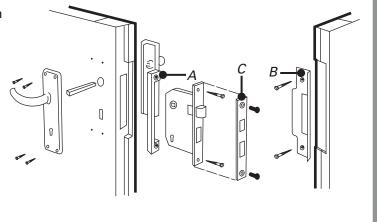
SYLREBATE3,5LOCK01



Rebate Kit, (3 Lever and 5 Lever, Euro profile Mortice Locks)

Rebate kit instructions suitable for: S717, S795 and S735 Mortice Locks

- 1 Cut door to enable the mortice lock to sit flush with the outer edge of the rebate in the door *For the 5 lever or Euro proile locks remove outer forend to expose main fixing screw holes (Marked C).
- 2 Fit part A to enable lock to be fitted flush with outer edge of the rebate. *For the 5 lever or Euro profile locks fit enclosed plastic packers under lock and fit box sectioned cover plate over the forend of the lock.
- Position and fit rebate striker to door jam to suit mortice lock (Marked B).



GDRutter

P: +64 9 444 5359 F: +64 9 444 3972 sales@gdrutter.co.nz www.sylvan.co.nz

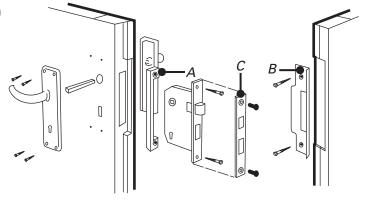
SYLREBATE3,5LOCK01



Rebate Kit, (3 Lever and 5 Lever, Euro profile Mortice Locks)

Rebate kit instructions suitable for: S717, S795 and S735 Mortice Locks

- 1 Cut door to enable the mortice lock to sit flush with the outer edge of the rebate in the door *For the 5 lever or Euro proile locks remove outer forend to expose main fixing screw holes (Marked C).
- 2 Fit part A to enable lock to be fitted flush with outer edge of the rebate. *For the 5 lever or Euro profile locks fit enclosed plastic packers under lock and fit box sectioned cover plate over the forend of the lock.
- Position and fit rebate striker to door jam to suit mortice lock (Marked B).



nstallation Inst